1

PROJECT 1: TEACHER NOTES HISTORY OF ELECTRICITY

NATIONAL CURRICULUM LINKS

CURRENT ELECTRICITY

- electric current, measured in amperes, in circuits, series and parallel circuits, currents add where branches meet and current as flow of charge
- potential difference, measured in volts, battery and bulb ratings; resistance, measured in ohms, as the ratio of potential difference (p.d.) to current
- differences in resistance between conducting and insulating components (quantitative).

WORKING SCIENTIFICALLY Scientific attitudes Analysis and evaluation

CROSS-CURRICULAR OPPORTUNITIES INCLUDE:

- English genres of writing and creative writing
- citizenship knowledge and understanding of the world. Gender issues
- history timelines, secondary evidence
- ICT internet searching, word processing, use of PowerPoint.

TIME

Three homework sessions of between 30 and 60 minutes each.

Assessment, Feedback and Improvement

Assessing these tasks should not be arduous. Rather than assigning an absolute grade, you should focus on how each student can improve. To ensure that this task is formative, students should be given the opportunity to improve their work based on the teacher's targets or through peer and self-assessment.

GUIDANCE FOR CONFIDENT (C)

Students working with confidence will use the key terms correctly within their project.

We find that reading through the project using these additional prompts helps to assess the task.

PHYSICS HOMEWORK TASKS: TEACHER NOTES

PROJECT 1: TASK SHEET (ESTABLISHING) HISTORY OF ELECTRICITY

The discovery of electricity has changed the world. These are some people who tried to find out more about electricity. Use information sources to find out more about them and make a timeline about the major discoveries of electricity.

William Gilbert, Alessandro Volta, Luigi Galvani, Charles Coulomb, André-Marie Ampère, Georg Ohm, Michael Faraday, Hans Oersted

Your teacher will tell you when to do each section. Use the ACE Learning Ladder to help reach your target. Try to use your own words throughout the project.

SECTION 1: RESEARCH ABOUT ELECTRICAL SCIENTISTS

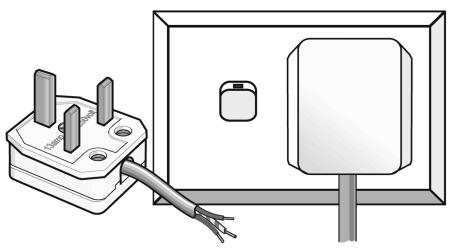
- Use the library and the internet to find out about the scientists who discovered electricity.
- Find out the main findings each scientist made and add this to a timeline.
- Select images that would help people understand the key events in your timeline.
- Describe how you went about doing your search.

SECTION 2: TIMELINE OF ELECTRICAL DISCOVERIES

- Design a timeline that includes the information and images you have found.
- Identify and describe important events.
- Select suitable images for your timeline.

SECTION 3: IMPACT OF ELECTRICITY ON CIVILIZATION

- What were the beliefs and understanding of electricity before it was discovered and used?
- What are the advantages and disadvantages of the discovery of electricity?
- Why is it that only men were involved in the discovery of electricity? How are things different now?



Use the Good Project Guide sheet for tips on internet safety, research and literacy.

PHYSICS HOMEWORK TASKS: TASK SHEET (ESTABLISHING)

PROJECT 1: TASK SHEET (CONFIDENT) HISTORY OF ELECTRICITY

The discovery of electricity has changed the world. These are some people who tried to find out more about electricity. Use information sources to find out more about them and make a timeline about the major discoveries of electricity.

William Gilbert, Alessandro Volta, Luigi Galvani, Charles Coulomb, André-Marie Ampère, Georg Ohm, Michael Faraday, Hans Oersted

Your teacher will tell you when to do each section. Use the ACE Learning Ladder to help reach your target. Try to use your own words throughout the project.

SECTION 1: RESEARCH ABOUT ELECTRICAL SCIENTISTS

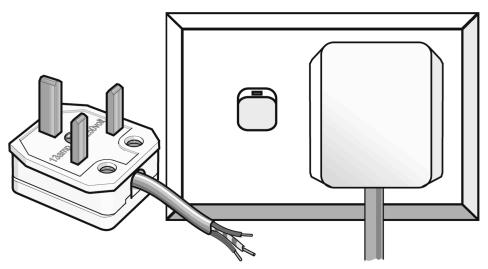
- Use the library and the internet to find out about the scientists who discovered electricity.
- Select useful information about each scientist to add to a timeline.
- Select suitable images for your timeline.
- Describe how you went about doing your search.

SECTION 2: TIMELINE OF ELECTRICAL DISCOVERIES

- Design a timeline that includes the information you have found.
- Identify and describe important events.
- Select suitable images for your timeline.

SECTION 3: IMPACT OF ELECTRICITY ON CIVILIZATION

- What were the beliefs and understanding of electricity before it was discovered and used?
- What are the advantages and disadvantages of the discovery of electricity?
- Why is it that only men were involved in the discovery of electricity? How are things different now?



Use the Good Project Guide sheet for tips on internet safety, research and literacy.

PHYSICS HOMEWORK TASKS: TASK SHEET (CONFIDENT)

1

PROJECT 1: TASK SHEET (ADVANCED) HISTORY OF ELECTRICITY

The discovery of electricity has changed the world. These are some people who tried to find out more about electricity. Use information sources to find out more about them and make a timeline about the major discoveries of electricity.

William Gilbert, Alessandro Volta, Luigi Galvani, Charles Coulomb, André-Marie Ampère, Georg Ohm, Michael Faraday, Hans Oersted

Your teacher will tell you when to do each section.

Use the ACE Learning Ladder to help reach your target.

Try to use your own words throughout the project.

The sections for your project are as follows:

SECTION 1: RESEARCH ABOUT ELECTRICAL SCIENTISTS

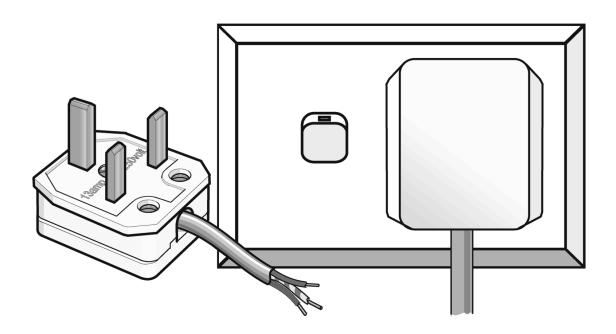
Find relevant information and images and explain how you conducted your search.

SECTION 2: TIMELINE OF ELECTRICAL DISCOVERIES

Design a timeline that explains important events and discoveries and include images.

SECTION 3: IMPACT OF ELECTRICITY ON CIVILIZATION

How has electricity changed the world – for better or worse? Has the world of science changed as understanding of electricity changed?



Use the Good Project Guide sheet for tips on internet safety, research and literacy.

PHYSICS HOMEWORK TASKS: TASK SHEET (ADVANCED)



Project 1: ACE Learning Ladder **HISTORY OF ELECTRICITY**

ACE LEARNING LADDER

Assessment	The types of things you can do:
Check	
A dvanced	 Make a detailed timeline, drawing on detailed scientific knowledge and understanding. Explain why scientists were interested in electricity and how their work built upon or challenged earlier understanding. Explain the key discoveries made and how these came about, describing, in detail, investigations carried out. Explain any unintended consequences that have arisen through the discovery of electricity and how our understanding may progress in the future. Evaluate the significance of each scientist's findings. Use a range of scientific words, symbols and units accurately.
C onfident	 Make a timeline, drawing on scientific knowledge and understanding. Explain why scientists were interested in electricity. Explain the key discoveries made and how these came about. Explain how discoveries about electricity have impacted on society as a whole, negatively or positively. Explain how you researched the issue. Use a range of appropriate scientific words, symbols and units.
Establishing	 Make a simple timeline, drawing on some scientific knowledge and understanding. Describe the key discoveries on your timeline. Identify the scientists responsible for each discovery. List some advantages and disadvantages of the discovery of electricity. State some uses of electricity. Explain how you researched the issue. Use some appropriate scientific words, symbols and units.